

Fashion II Virtual Learning

HS/Fashion History Display

(Day 2 of 5) May 8th, 2020



HS/Fashion II Lesson: May 8th, 2020

Objective/Learning Target:

Students will investigate time periods of fashion, determine common trends of the times and relate them to design.

Standard:

16.3.8



HS/Fashion II Lesson: May 8th, 2020

Bellwork:

From which time period that you researched would you be most likely to wear the clothing and fashion articles? Explain your answer.

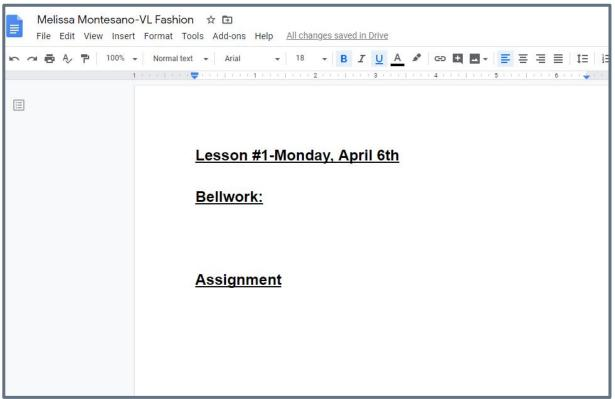


How to do bellwork and assignments

- Create a google doc for Fashion II
- Title it with your full name and the name of the class with a VL in front for Virtual Learning
- Each day, put that day's date and lesson on a new page of the same doc
- Under the date, have two sections:
 - -Bellwork
 - -Assignment



Example Google Doc






Activity

- ★ Open the following assignment, 'Fashion History Poster' and complete Day 2 instructions. Use the templates included below for the fashion figure drawings.
 - Fashion History Poster
 - Fashion Figures




Example Poster





Example Poster





Practice/Additional Resources

- ★ If you don't have access to physical materials, then you can use the following sketch tool online to draw your fashion figures. Use the same methods you learned in the videos to the best of your ability.
 - Sketch.io
 - Sketch.io Tutorial